# LBC 3090/01 Ceiling Loudspeaker





# **Security Systems**

- Suitable for speech and music reproduction
- Increased sensitivity
- Flush-mounting in ceiling cavity
- · Easy to install
- Protective dust cover
- Optional certified fire dome
- Simple power setting
- Matching surface mounting box
- Comply with international safety regulations

The LBC 3090/01 is an economic flush-mounting ceiling loudspeaker for general purpose applications. It is a full range loudspeaker for speech and music reproduction in shops, department stores, schools, offices, sports halls, hotels and restaurants.

#### **Functions**

The LBC 3090/01 has a single-piece, 6 W dual cone loudspeaker. A 100 V matching transformer is mounted behind the front panel assembly. The moulded plastic front panel is mounted onto the loudspeaker's metal frame, and a dust cover protects the rear. The appearance and colour are unobtrusive in any interior.

#### **Parts Included**

Quantity	Component
1	LBC 3090/01 Ceiling Loudspeaker
1	182 mm Circular Template

#### **Certifications and Approvals**

All Bosch loudspeakers are designed to withstand operating at their rated power for 100 hours in accordance with IEC 268-5 Power Handling Capacity (PHC) standards. Bosch has also developed the Simulated Acoustical Feedback Exposure (SAFE) test to demonstrate that they can withstand two times their rated power for short durations. This ensures extra reliability under extreme conditions, leading to higher customer satisfaction, longer operating life, and much less chance of failure or performance deterioration.

All plastic parts are manufactured from self-extinguishing high-impact ABS material (according to UL 94V0).

Safety EN 60065

# **Installation/Configuration Notes**

# Installation

Installation is both quick and easy as the unit(s) have two built-in spring-loaded locking clamps that secure them into holes in the ceiling (for suspended ceilings and wall boards from 9 to 25 mm thick). Alternatively, they can be fixed with four screws (using pre-drilled holes) in ceiling or wall panels less than 9 mm thick. A circular template for marking a 182 mm (7.1 in) diameter hole is included with the loudspeaker.



#### **Terminal Block**

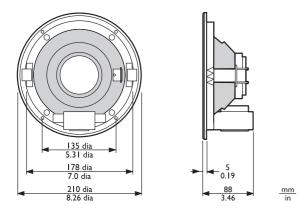
The unit has a two-way terminal block with push connections suitable for loop-through wiring. Three primary taps are provided on the matching transformer to allow selection of nominal full-power, half-power or quarter-power radiation (i.e. in 3 dB steps).

# LBC 3091/01 Surface Mounting Box

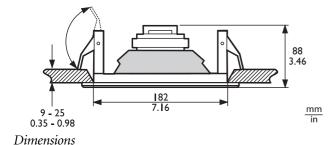
For Mounting onto the surface of a wall or ceiling, the color-matched surface mounting box LBC 3091/01 is available.

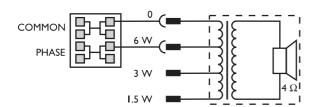
#### LBC 3080/00 Fire Dome

During a fire, the ceiling cavity can allow fire or smoke to spread throughout a building. To inhibit fire entering the cavity via the ceiling loudspeaker, it can be fitted with an LBC 3080/01 steel fire dome. This is mounted on the loudspeaker assembly using four self-tapping screws supplied with the fire dome. The fire-dome has knock-out holes for two grommets (supplied) and two cable glands (PG 13).

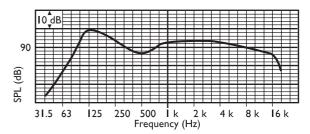


Dimensions

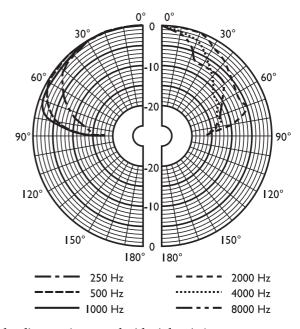




Circuit diagram



Frequency response

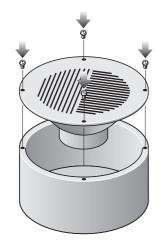


Polar diagram (measured with pink noise)

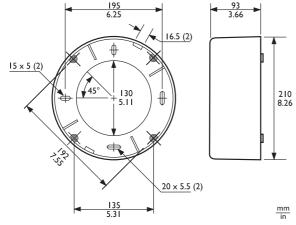
Octave band (Hz)	125	250	500	1k	2k	4k	8k
SPL 1.1	94	91	89	91	93	95	89
SPL max.	102	99	97	99	101	103	97
Q-factor	4.8	5	3	3.4	6.3	18	20
Efficiency	0.66	0.32	0.34	0.46	0.4	0.22	0.05
Hor. angle	150	140	180	160	140	55	45
Vert. angle	150	140	180	160	140	55	45

Quick reference table

# LBC 3091/01 Surface Mounting Box



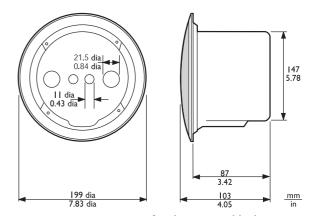
LBC 3090/01 and LBC 3091/01 assembly



Dimensions

# LBC 3080/00 Fire Dome





 $LBC\,3090/01 + LBC\,3080/01$  fire dome assembly dimensions

# 4 | LBC 3090/01 Ceiling Loudspeaker

Technical Specifications			
Electrical*			
Max. Power	9 W		
Rated Power	6 W (6 - 3 - 1.5 W)		
Sound Pressure Level at Rated	99 dB / 91 dB (SPL)		
Power 6 W/1 W (at 1 kHz, 1 m)			
Effective Frequency Range	70 Hz to 18 kHz		
(-10 dB)			
Opening Angle	160° / 55°		
(at 1 kHz/4 kHz, -6 dB)			
Rated Voltage	100 V		
Rated Impedance	1667 ohm		

Mechanical	
Speaker Size	152.4 mm (6 inch)
Magnet Weight	5.3 oz
Connection	2-pole push connector
Dimensions (dia x max. depth)	210 x 88 mm (8.3 x 3.5 inch)
Mounting Cut-Out Dia.	182+5 (7.2 inch)
Color	White (RAL 9010)
Weight	1.1 kg (2.4 lb)

Environmental	
Ambient Temperature	-25°C to +55°C (-13°F to 131°F)

## \*) Technical performance data acc. to IEC 60268-5

LBC 3091/01

EDG 0001/01	
Dimensions (dia x max. depth)	210 x 93 mm (8.3 x 3.6 in)
Color	White (RAL 9010)
Weight	290 g (0.6 lb)
LBC 3080/01	
Dimensions (dia x max. depth)	147 x 87 mm (5.8 x 3.4 in)
Certified B15	acc. to DIN 4102
Color	White (RAL 9010)
Weight	360 g (0.8 lb)

# Model & Description LBC 3090/01 Ceiling Loudspeaker LBC 3091/01 Surface Mounting Box LBC 1256/00 EVAC Connection Adapter 3-pole screw connector LBC 3080/01 Fire Dome

Ordering Information

Americas: Bosch Security Systems 130 Perinton Parkway Fairport, New York, 14450, USA Phone:+1 (0) 585 223 4060

Fairport, New York, 14450, USA Phone:+1 (0) 585 223 4060 Fax:+1 (0) 585 223 9180 security.sales@us.bosch.com http://www.boschsecurity.us Europe, Middle East, Africa:
Bosch Security Systems B.V.
P.O. Box 80002
5600 JB Eindhoven, The Netherlands
Phone:+31 (0) 40 27 83955
Fax:+31 (0) 40 27 86668
emea.securitysystems@bosch.com
http://www.boschsecurity.com

Asia-Pacific:
Bosch Security Systems Pte Ltd
38C Jalan Pemimpin
Singapore 577180
Phone:+65 6319 3450
Fax:+65 6319 3499
apr.securitysystems@bosch.com
http://www.boschsecurity.com

